Thermacore[®] COLLECTION



Premium insulated garage doors deliver maximum thermal efficiency and design flexibility.

The Genuine. The Original.





The Thermacore[®] Collection keeps design in mind and adds comfort to your home by providing protection from air infiltration and temperature changes.



Image above: Model 5740 (196) 7' high, Microgroove Panel, Dark Bronze finish, Vertical Narrow windows Cover image: Model 5760 8' high, Vertical Short Panel , Mission Oak finish, Stockbridge 2 4-Lite windows, decorative hardware

Thermacore® collection

Built Better from the Inside Out

Door construction

Thermacore[®] Collection steel garage doors feature premium insulation construction and design which provides maximum thermal efficiency and reduced air infiltration for your garage space. This durable line of garage doors gives you many years of reliable operation while providing comfort and beauty to your home, even in extreme climates.



Thermacore® construction Provides a continuous layer of foamed-in-place, CFC-free polyurethane insulation sandwiched between two layers of corrosion-resistant steel, for maximum thermal efficiency.



In-between section thermal seals With an air infiltration rating of up to 0.08 cfm, seals provide superior resistance to the elements.



Bulb-type bottom weatherseal Guards against wind and rain while providing a cushion when closing.



Durable finish

Interior-side hot-dipped galvanized steel backing, with two coats of baked-on polyester paint, provides strength and a finished, clean appearance.

Multiple surface options



Embossed wood grain adds beauty, sophistication and durability.



Microgroove waved pattern creates a striking light effect.



Smooth, nontextured surface gives a modern look.



Model 5740 (198) 7' high, Long Panel, White finish, Stockbridge 2 4-Lite windows

Thermacore® COLLECTION Door Designs

Select your door panel style and color


Choose a panel style and model

Doors shown are 7' tall. The number of sections on 8' doors may vary.

Standard Panel (SP) (S)

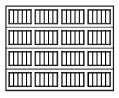
Models 5720, 5740, 5760 (297, 194, 494)

Long Panel (LP) (L)




Models 5720, 5740, 5760 (295, 198, 496)

Vertical Short (VS) (V5)



Models 5720, 5740, 5760 (296, 199, 497)

Flush Panel (FP) (F)



Models 5720, 5740, 5760 (298, 195, 495)

Vertical Long (VL) (V10)

Note: Previous model numbers and panel styles are noted in parentheses in gray.

Model 5740 (192)

Microgroove (MG) (M)



Model 5740 (196)

| MODELS | 5720 | 5740 | 5760 | | | | |
|-------------------------|-----------------|------------------|------------------|---|--|--|--|
| Polyurethane insulation | • | • | • | * R-value is a measure of thermal | | | |
| R-value* | 9.31 | 12.76 | 17.5 | efficiency. The higher the R-value the greater the insulating properties of the | | | |
| Steel backing | • | • | • | door. Overhead Door Corporation uses a calculated door section R-value for our | | | |
| Warranty** | 20-Year Limited | Limited Lifetime | Limited Lifetime | insulated doors. | | | |

** See full text of warranty for details.



Choose a color

Painted finishes



White





r Green Gray

Textured Wood Grain finishes







Black









,

Brown

Actual colors may vary from brochure due to fluctuations in the printing process. Always request a color sample from your Distributor for accurate color matching before ordering your door.

Modern Metallic finishes (shown on Microgroove panel)







Walnut

Silver

Dark Bronze

4

Thermacore® COLLECTION Door Designs

Color options by panel style

| | | ST | | RD | VERTICAL SHORT | | VERTICAL LONG | | FLUSH | | | MICRO- GROOVE | | | |
|-----------------------------|--------------|----------------------|----------------------|----------------------|----------------------|----------------------|----------------------|----------------------|----------------------|----------------------|----------------------|----------------------|----------------------|----------------------|----------------------|
| | | 5720 (297) | 5740 (194) | 5760 (494) | 5720 (296) | 5740 (199) | 5760 (497) | 5740 (192) | 5720 (295) | 5740 (198) | 5760 (496) | 5720 (298) | 5740 (195) | 5760 (495) | 5740 (196) |
| PAINTED FINISHES | White | • | • | • | • | • | • | • | • | • | • | • | • | • | |
| | Almond | • | • | • | • | • | • | • | • | • | • | • | • | • | |
| | Desert Tan | • | • | • | • | • | • | • | • | • | • | • | • | • | |
| | Sandstone | • | • | • | • | • | • | • | • | • | • | • | • | • | |
| | Terra Bronze | | • | | | • | | • | | • | | | • | | |
| | Brown | | • | • | | • | • | • | | • | • | | • | • | |
| | Hunter Green | | • | | | • | | • | | • | | | • | | |
| | Gray | | • | | | • | | • | | • | | | • | | |
| | Black | | • | • | | • | • | • | | • | • | | • | • | |
|) GRAIN | Golden Oak | • | • | • | • | • | • | • | • | • | • | | | | |
| TEXTURED WOOD G FINISHES | Walnut | • | • | • | • | • | • | • | • | • | • | | | | |
| | Mission Oak | • | • | • | • | • | • | • | • | • | • | | | | |
| MODERN METALLIC FINISHES | Silver | | | | | | | | | | | | Smooth* | | • |
| | Dark Bronze | | | | | | | | | | | | Smooth* | | • |
| | Black Frost | | | | | | | | | | | | Smooth* | | • |

* Model 5740 with Modern Metallic finishes feature a smooth, non-textured surface.


Thermacore[®] collection

Decorative Accents

Customize your door with windows

Choose a window style

Available on Standard, Flush and Vertical Short panels



Williamsburg 2 (4 pc)

Carriage style window trim. Available on Models 5740, Standard and Flush panels only.

| Stockbridge | Stockton | Stockton Arch | Somerton |
|-------------|----------|---------------|----------|
| | | | |

Wyndbridge Arch

Available on Flush and Microgroove panels in Modern Metallic finishes only. Modern Metallic finishes cannot be paired with other window options.

Thermacore[®] collection

Decorative Accents

Customize your door with windows and decorative hardware


Optional window placement

Vertical window option



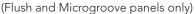
Model 5740, Flush panel, Gray finish, Clear Long windows

All window option (Flush panel only)



Model 5740, Flush panel, Gray finish, Clear Long windows

Double Narrow window option





Model 5740, Microgroove panel, Silver finish, Narrow windows

Windows may be arranged vertically or horizontally on the Models 5740 and 5760. Windows must be Clear Short, Clear Long or Narrow. Windows placed in the bottom section of a door must have DSB 1/8", tempered, or 1/2" insulated glass.

Choose a glass type

All windows come standard with double strength glass. In addition, the Thermacore® Collection offers an array of choices, including:













Bronze Tint

Clear

Obscure



Gray Tint

Green Tint

Actual glass may vary from brochure photos due to fluctuations in the printing process. Check with your Overhead Door™ Distributor to view a glass sample.



Choose your opener



Be sure to ask about our complete line of Overhead Door[®] garage door openers. Powerful, quiet and durable, these garage door openers are designed for performance, safety and convenience. Your Overhead Door™ Distributor will help you choose the opener that best suits your door and preferences.

Transform Your Home with the DoorView® Visualization Tool.

Go to **overheaddoor.com** to try our online interactive software tool that lets you visualize what your home would look like with a new Overhead Door[™] garage door. Contact your local Overhead Door[™] Distributor for more information and to receive a quote.





AFTER

Model 5740 (195) 7' high, Flush Panel, Terra Bronze finish, vertical Clear Long windows

The Genuine. The Original.

Since 1921, Overhead Door Corporation has not only raised the standards of excellence for the industry – we've created them. We created the first sectional garage door in 1921 and the first electric garage door opener in 1926.

Today, our network of over 400 Overhead Door[™] Distributors are still leading the way with innovative solutions and unmatched installation, service and support. So look for the Red Ribbon. It's your guarantee that you're getting the genuine, the original Overhead Door[™] products and services.

SOLD AND DISTRIBUTED BY:



The Genuine. The Original.



2501 S. State Hwy. 121 Bus., Suite 200, Lewisville, TX 75067 1-800-929-DOOR • sales@overheaddoor.com overheaddoor.com

©2019 Overhead Door Corporation. Overhead Door is a trademark and Thermacore and the Red Ribbon Logo are registered trademarks of Overhead Door Corporation. All other trademarks are the property of their rightful owners. Consistent with our policy of continuing product improvement, we reserve the right to change product specifications without notice or obligation. R900-689 10/19